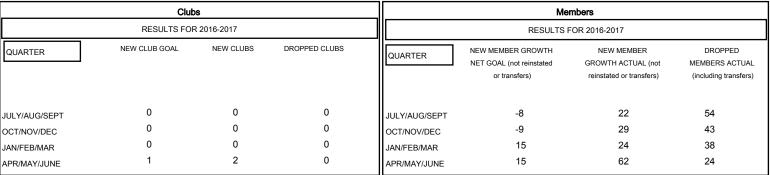


# MONTHLY MEMBERSHIP PROGRESS REPORT

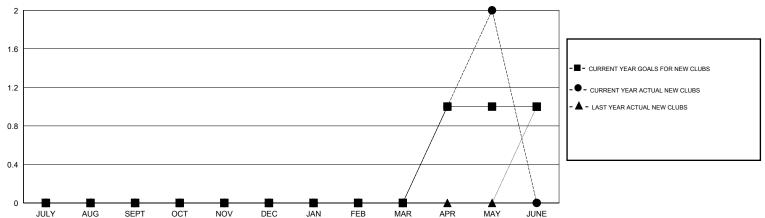
# District 12 N

Results as of: 5/31/2017

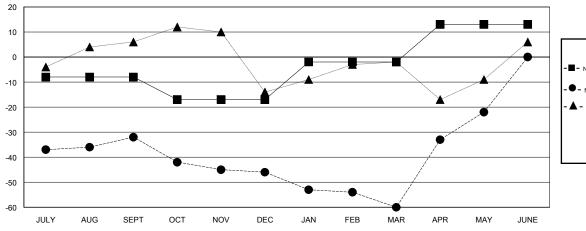
#### LOCATION TENNESSEE HARVEY WHITLEY **GMT CA**



## GOALS AND ACTUAL NEW CLUBS CUMULATIVE



### GOALS AND ACTUAL MEMBERS CUMULATIVE



	NEW MEMBER GROWTH NET GOAL
- • -	NEW MEMBER GROWTH ACTUAL

- LAST YEAR MEMBERSHIP ACTUAL

DROPPED CLUBS: 0	
DROPPED MEMBERS	
DECEASED	18
CLUB CANCELLED	0
OTHER	141
TOTAL	159

27 CLUBS OF 42 ADDED 1 OR MORE	GENDER DISTRIBUTION	
NEW MEMBERS	MALE	639 (65.34%)

339 (34.66%) FEMALE

220 TOTAL FAMILY UNIT MEMBERS CLICK HERE FOR CUMULATIVE MEMBERSHIP DATA 112 FAMILY MEMBERS PAYING HALF DUES